

Chartered Club #970 10 Year Gold Leader Club



Chet Brady Memorial Float Fly



This happy group of pilots all took home a prize from the Chet Brady Memorial Float Fly thanks to John Hoover at Flightline Hobby and David Wendt.



2009 Club Officers & Appointees...

President: Joe Hass 1142 Brunswick Dr. Rochester Hills 48309 248-321-7934 Vice Pres: Paul Zabawa PO Box 138 Metamora 48455 810-678-3332 Secretary: David Wendt 4549 Sedona Clarkston 48348 248-969-8738 Treasurer: Joe Rubinstein 155 Cayuga Lake Orion 48362 248-693-4265 Editor: Pete Foss 562 Tanview Dr. Oxford 48371 248-236-0676 CFI: Ron Sokacz Sterling Hts 40714 Matlock 48310 586-977-1404 State Park: Bill Stark 1010 E. Clarkston Lake Orion 48362 248-693-8639 Membership: Gary Weaks 2512 Red Fox Trail 48098 248-540-8358 Troy

PAGE 2 June 2009

PRESIDENT'S MESSAGE...

When it comes to activities... Who can be busier than the Skymasters?

After the initial "Involvement Day" at the Ranger's Station, another crew went back to finish the roof. Steve Fredericks still has one more project that he will be completing. The Skymasters have made major contributions to the park this year.

Our "Field Opening Party" started 10 days early and continues to be a work in progress because of the volume of projects. Saturday, May 2, found a team led by Steve Fredericks and Mark Smith installing the new benches and work area. Paul Zabawa led a group clearing the approach end of runway 27. The bleachers were installed. Curt Craig and friends repainted the outhouse. Wednesday, May 13, found a group out very early working to repair the roof on the shelter and clear some of the scruff near the road. The roof was finished just as the rain began so work was stopped and everyone made their way to "G's Restaurant for some well deserved nourishment and refreshments. We still have to clear the rest of the scruff and paint the shelter. More on that later. Everything looks great. There is a new gas grill thanks to Dave Wendt and friends and Fred Engelman rebuilt our charcoal grill. Thanks to all who put in so much time and effort.

Float Flying Has Arrived... The Wednesday morning sessions at Stoney Creek have begun. The 7 Lakes and Bald Mountain Float Flies have occurred. Unfortunately both of those fought the winds. Pilots still came out and had a good time. This year we allowed flying at Scripps but only on 2.4GHz as the float fly was going on at Trout Lake. There were very few pilots at either location and no problems. 2.4GHz sure allows a lot more flexibility.

Student Nights Began on Wednesday, May 27.

Come Hungry. Bring someone who wants to learn to fly. These sessions will continue throughout the summer. rain or shine.



AMA Executive Director Jim Cherry will be in town June 4. I have invited the officers of all the local clubs to join us at Ultimate Soccer for a question and answer session with Jim. There are a lot of positive things going on with the AMA, especially dealing with the FAA. Seating is somewhat limited but Skymasters members are welcome to attend. **NOTE! THE TIME OF THE MEETING HAS BEEN CHANGED TO 8:30PM!**

Saturday, June 13 is our annual Electric Fly...Event Director Pete Foss has guaranteed blue skies and light winds (somewhere on the planet), gourmet food and beverages (if you have reservations at the Whitney) and pilots prizes fit for a king (boy am I in trouble). Bring out your electric birds for good time.

Red Bull Air Races June 13 and 14. This time headquartered in Windsor (wonder why?).

(Continued on page 3)

PAGE 3 June 2009

June 14 RCCD will have their annual 2 X 2 event. Two or more motors or wings.

And a chance to fly indoors again... On Thursday, June 18 from 5:30 until 6:30PM. Tickets are \$8.00, \$5.00 for kids 6 to 15. That price includes admission to the Michigan Bucks soccer game that starts at 7 and if enough folks show up discounts on pizza. I hear they are forecasting rain for that afternoon and evening. Honest. Plan on dusting off your indoor projects, getting in some flying and watching a good game too.

Speaking of indoor flying... While we have not worked out all of the details we will be back flying indoors at Ultimate Soccer Arenas in the fall and winter. More to come. This is the best indoor venue anywhere!

There will be an event...

The Bald Mountain Park Staff is hosting a reception on Saturday, June 20 at Trout Lake. Float Flying will be permitted. I don't have all the details yet so look for further e mails and more details on the website.



Skymasters R/C Club

We'll Teach you to fly!

Join the Skymasters Radio Control Club for an R/C Aircraft Event

Student Night & Pot Luck Dinners

Every Wednesday from Memorial Day to Labor Day Bald Mountain Scripps Road Field

Rain or Shine! "We always eat, we sometimes fly!"

Student Night:

Instructors available all day (weather permitting)
Open flying – with priority to student flights



Pot Luck Dinner:

For those participating we ask that you:
Bring something for the grill – enough
to feed you and your guests
Bring a dish to pass (see note)
Bring your own (non-alcoholic)
beverage
We eat at 6pm – rain or shine!



94dBa at 10 feet enforced.

SCRIPPS FIELD LOCATION

Independent of the Control of C

•Dish to pass: Don't know what to bring?

Each week a board will be up listing supplies needed – from plates to condiments, charcoal, etc. Pick one of the needed items to bring instead!

The potluck is sustained by those participating with no expense to club.

Flying field is located within the Bald mountain recreation Area, about 5 miles north of the Palace of Auburn Hills on Scripps Road between Lapeer Rd (M24) and Joslyn Rd.

All cars need annual/daily State Park sticker – available at event.

For more information call Charles and Dairdre McGlothlin 248-364- 4194 Visit our website at www.skymasters.org

A reminder that there is an AMA membership drive. Have every new member check the box on the application for "Club", write in "Skymasters RC of Michigan" and add Charter #970.

As always the Skymasters are very busy.

See you at the field! Joe Hass



Keith Shaw Visit

Wednesday April 22 2009 Larson Middle School

Attendance: 46 people in attendance.

Guest Speaker: Keith Shaw on receiver and transmitter batteries. The first NiCad batteries were produced in the 1940s in Germany. Keith said they worked pretty well and he was able to get them from army surplus stores. Keith also showed us a vintage 1960's battery that was capable of exploding if it was accidentally charged backwards. Keith explained how NiCads store power between two plates. One plate is made of nickel and the other of cadmium. There is a chemical reaction between the two plates storing and releasing energy. Unfortunately Cadmium is not environmentally friendly.

Keith explained the term impedance. High impedance means it is difficult to get energy in or out of the battery. Keith showed us typical capacity discharge curves. Keith also dispelled the fallacy that NiCad cells have capacity memory. This is not true. This is not a viable reason to move away from NiCads.

What makes a NiCad go bad? The reactive jelly and the plates themselves tend to deteriorate. The electrolytic jelly can crystallize and grow away from the plates. A good indicator of a NiCad going bad is the self discharge rate. If you notice a NiCad loosing its charge quickly, then it's a good indicator that the battery is starting to go bad. Another indication of a NiCad going bad is the negative wire corroding. The positive wire will also get brittle but the negative side wire will go first. Another cause of NiCad failure is crashing. Many times a crash will dent the battery and it goes unnoticed because of the plastic casing. If a NiCad battery is dented chances are very good the internal welds in the battery have been damaged and the battery is on a short boat ride to failure.

Fast charging can and will damage packs if the batteries have not been used for several days. The self discharge rate can vary for each cell of the pack. Fast charging has a tendency to ruin the best cells in the pack. The cells that have retained the most charge will be the first to cook. When the pack is well balanced this is not an issue. However, NiCad batteries self discharge and it is rare that they are well balanced unless they were slow charged within the last 24 hours.

How do I make my NiCad battery packs last a long time? Slow charging is best. It is ok to fast charge at multi day flying events because the packs do not get a chance to become unbalanced. Cycling the battery pack twice a year is a good idea. A simple way to check for a bad pack is by fully cycling a pack and then letting it sit for a couple of weeks. After the rest time take notice of how much energy it takes to recharge the pack. If the pack was nearly dead then the pack needs to be replaced.

A good way to check your battery pack between flights is to take a 10 ohm resistor in a circuit from the battery pack to a standard volt meter. The resistor will put some load on the battery and you will get a very accurate voltage reading. (Or use an expanded scale meter or digital meter with a built in load).

A great replacement battery for our radios is a LiPo pack TrueRC sells a 3 cell 2800 mAh pack that works great in an RC radio. The flight time between charging will jump to about 2.5 hours. That's a lot of flying.

Keith recommends isolation circuits for the servos and receivers on large airplanes with high torque digital servos. The large servos have a tendency to cause high power draw spikes which robs the newer 2.4 GHz receiver of necessary operating voltage. He also recommends at least 22 gage wire for the entire power circuit. A large battery pack will do you no good if the wire is not able to deliver the current.

Show and tell:

Terry Overton: CAP 232 ARF with a Saito 100

Chris Hass: SAPAC Yak 54 receiver ready and Raptor 50se O.S hyper 50 A123 receiver battery

Scott Abbot: ParkZone Typhoon he uses to practice hovering. The plane has a great power to weight ratio and repairs easily.

Neal Krohn showed us a home made motor. Neal uses this motor to demonstrate how motors work to third grade students.

Spring Float Flys

Once again the weather was cold and wind was gusting to 25 mph. Did that stop Skymasters from showing up and getting planes into the air? Not a chance. A few Holly Cloud Busters even made it to the event. Planes flew and landed without a single crash. Wad Wiley even got a chance to tear up the lake with a gas powered RC speed boat. Food was served and prizes were given to lucky pilots. A big thanks goes out to John Hoover at Flightline Hobbies for donating the prizes. - David Wendt

The story at the Trout Lake Float Fly was more of the same! Since the wind was a bit less bad, quite a few pilots flew successfully. Thanks to Joe Rubenstein everybody had a prize and a burger or brat or two. Special thanks to Wade Wiley for providing the kayak for retrieval. - Pete Foss





Skymasters R/C Club


We'll Teach you to fly!

Join the Skymasters Radio Control Club for an R/C Aircraft Event

Electric Fly!

Saturday June 13, 2009 Bald Mountain Scripps Road Field

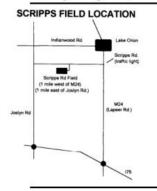
Event Flying starts at 10am



Electric Powered Aircraft Only!

From slow flying 'park flyers' to full aerobatics and scale Come see what electric power can do today!

Flying open to AMA members. 94dBa at 10 feet enforced.



- Lots of Parking
- Refreshments available at event
- Toilet located at field
- •Great chance to see this exciting hobby!

Flying field is located within the Bald mountain recreation Area, about 5 miles north of the Palace of Auburn Hills on Scripps Road between Lapeer Rd (M24) and Joslyn Rd.

No Landing Fee

Pilots Prizes!

All cars need annual/daily State Park sticker - available at event.

For more information call Pete Foss 248-236-0676 Visit our website at www.skymasters.org



Skymasters R/C Club

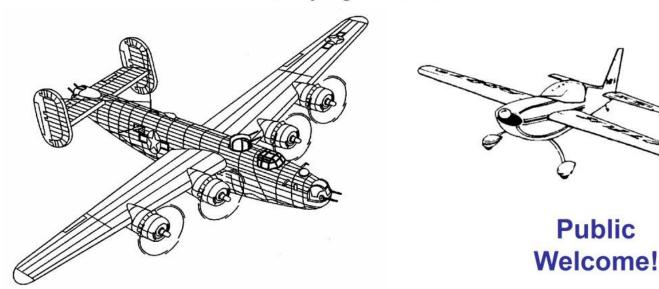
We'll Teach you to fly!

Join the Skymasters Radio Control Club for an R/C Aircraft Event

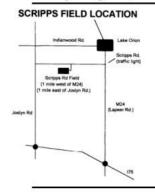
Harold 'Big H' Maseles Warbirds and Scale

Sunday July 19, 2009
Bald Mountain Scripps Road Field

Event Flying starts at 10am



Flying open to AMA members. 94dBa at 10 feet enforced.



- Lots of Parking
- •Refreshments available at event
- Toilet located at field
- Great chance to see this exciting hobby!

Flying field is located within the Bald mountain recreation Area, about 5 miles north of the Palace of Auburn Hills on Scripps Road between Lapeer Rd (M24) and Joslyn Rd.

No Landing Fee

Pilots Prizes!

All cars need annual/daily State Park sticker - available at event.

For more information call Joe Finkelstine 248-877-0086 Visit our website at www.skymasters.org PAGE 8

UPCOMING SKYMASTERS EVENTS June 2009

Stony Creek Float Flying - Wednesdays Thru October

Stony Creek Metropark - 9:00 AM

Every Wednesday the weather allows. Come fly off water at Stony Creek Metro Park on Wednesday mornings. Flying from Winter Cove. Contact Jim Held for more info and to get on mailing list for cancellations.

Student Night and Potluck - Wednesdays Thru Summer

Scripps Road Field, Lake Orion - 10:00 AM

Every Wednesday thru Labor Day! Instructors available all day (flying dependent on weather conditions) - Potluck Dinner at 6pm Regardless of the weather! Bring meat (or other) for the grill, a dish to pass, and non-alcoholic beverage. "We always eat, we sometimes fly!"

Skymasters Summer Meeting - Wednesday, June 10, 2009

Scripps Road Field. Lake Orion - 8:00 PM

Summer meetings are short - following student night!

Electric Fly In - Saturday, June 13, 2009

Scripps Road Field, Lake Orion - 10:00 AM

Come see what electric airplanes can do! The advances in technology make anything possible with electric. Any size electric powered airplanes ONLY.

Skymasters Summer Meeting - Wednesday, July 8, 2009

Scripps Road Field. Lake Orion - 8:00 PM

Summer meetings are short - following student night!

Warbirds and Scale - Sunday, July 19, 2009

Scripps Road Field, Lake Orion - 10:00 AM

From P51's to Tiger Moths, Cesnas to Tomcats. There should be lots of variety in the air and on the ground. Come see the old Warbirds, Military and Civilian scale planes.

Skymasters Summer Meeting - Wednesday, August 12, 2009

Scripps Road Field. Lake Orion - 8:00 PM

Summer meetings are short - following student night!

Corn Roast and Top Gun - Sunday, August 23, 2009

Scripps Road Field, Lake Orion - 10:00 AM

This is the club event of the year with our annual 'Top Gun' pilot competition. A field full of aircraft and some great flying - a great day out for all club members, their families, and our neighbors.

Camper For Sale

Skymasters member Fred Johnson is selling his Mallard Travel Trailer .The trailer is 24 feet long with a hitch, awning, tanks, etc. The complete price of the trailer is \$4,000.00.

Please contact: Debby & Gary Schulte 248-661-0321



Radio Control Club of Detroit www.rccd.org 2x2 Rally (2 or more wings; 2 or more engines) June 14,2009 Put the lawn mower away, turn off the TV, Pilots' Meeting at 9:30 AM Flying Starts at 10:00 AM get off the sofa, & join us for a day of fun Location: RCCD Flying Field in Wetzel State Park (see map) Fun Fly – No competition Sanction Number – 09-0961 Aircraft are limited to multi-wings and/or multi-engines. Power may be gas, nitro, or electric. CD: Emie Varilone – CD 586-566-8237 We know that you have one of these lurking Skip Gizowski in your basement, so bring it out into the 734-981-2079 co-CD Peter VanHeusden bright sunshine and gentle winds for a pleasant day of flying. 248-515-1071 Who knows, you may win a great prize (well Ample parking and bleacher seating. alright, maybe an OK prize) Refreshments available at very Flying at the 2x2 Rally is open to any current reasonable prices. Parking donation: \$3.00 AMA member. Landing Fee (for 2x2 pilots): \$5 In addition, there will be a draw for spectators to try their hand at R/C flying (Weather permitting). Don't worry, we have a good system to keep you & our plane safe! 28 Mile Rd SEE YOU THERE RCCD Fi Please see www.rccd.org for more information

Balsa Butchers Keith Shaw Birthday Party Electric Fly-In June 6-7, 2009

The Balsa Butchers will once again be hosting the "Keith Shaw Birthday Party Electric Fly-In" at their field near Coldwater, MI.

Flying: 9AM-5PM Sat and 9AM-3PM Sun.

Directions: Quincy is approximately 4.5 miles east of I-69. Clizbe Road is approximately 1.6 miles east of Quincy. The Flying site is approximately 1.5 miles south of US-12 on the west side of Clizbe Road.

> Dave Grife Phone: (517) 279-8445 grifesd@yahoo.com

Mid-America Electric Flies 2009

At the 7 Mile Road MRCS Field

2nd Year at the New Field

Location!

Saturday, July 11 & Sunday, July 12, 2009 Hosted by the:

Ann Arbor Falcons and Electric Flyers Only

Site Provided by the: Midwest R/C Society

Contest Directors ar Ken Myers phone (248) 669-8124 or

KMyersEFO@aol.com – http://homepage.mac.com/kmyersefo/ **Keith Shaw** (734) 973-6309 Flying both days is at the Midwest R/C Society Flying Field - 7 Mile Rd., Northville Twp., MI (see map on map/hotels flyer)

Registration: 9 A.M. both days Flying from 10 A.M. to 5 P.M. Sat. & 10 A.M. to 3 P.M. Sunday

Channels 00 through 60, the six 27Mhz frequencies, & eight 53MHz frequencies, will be in use. Flying on five 49 MHz frequencies may be accommodated on request - Narrowband receivers are recommended for flying on Channels 00 - 60 - Very Wideband 27, 49, & 53 MHz, receivers may be accommodated on request – 2.4Ghz

Pilot Entry Fee \$15 a day or \$25 both days - - - - Parking Donation Requested from Spectators

Saturday's Events Most Beautiful Best Ducted Fan Best Sport Plane CD's Choice

Sunday's Events Best Scale Most Beautiful Best Mini-Electric Best Multi-motor CD's Choice

Planes Must Fly To Be Considered for Any Award

Open Flying Possible on Friday
Night Flying Possible, Weather Permitting, Friday & Saturday Nights
Refreshments will be available at the field both days.

Potluck picnic at the field on Saturday evening.

Come and join us for two days of fun and relaxed electric flying.

Come, Look, Listen, Learn - Fly Electric - Fly the Future! Saturday's & Sunday's Awards: Plaques for 1st in each category Merchandise drawing for ALL entrants





SKYMASTERS RADIO CONTROL **CLUB OF MICHIGAN**

Pete Foss 562 Tanview Dr. Oxford, MI. 48371

Web site: www.skymasters.org Email: newsletter@skymasters.org



PHOTOTOGRAPHY by **David Wendt and Pete Foss**

HOME OF THE "MIDWEST REGIONAL FLOAT FLY"

Skymasters Information.....

Skymasters field is located within the Bald Mountain State

Park on Scripps (Road (see map). State Park Permits are required and obtained can be from the Park Headquarters located on Greenshield Road or at club events. Flying is permitted from 10

AM to 8 PM. The

noise limit is 94

noise rule is strictly

enforced.

In the summer. Wednesday evenings are Student Nights and there are usually instruc-

Student tors around all day. night is also a pot luck buffet,

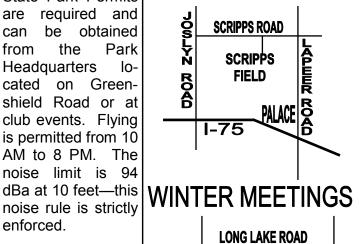
> bring something for the grill & a dish to pass. Meet the Instructors and arrange for more instruction time together on other days. Our Chief Flight Instructor is Ron Sokacz (586)977-1404.

> From June to August, Club meetings are held at the field. on the second Wednesday of

DEGU-ZDRE

the month at 8 PM . A great chance to fly and socialize. Winmeetings—September May—are held at Larson Middle School (on Long Lake just east of John R-see map) on the second and fourth Wednesday of the month at 7:00 PM. Bring a model for Show and Tell, enjoy coffee with donuts and listen to the speaker of the evening.

The Skywriter newsletter is sent to members, local hobby shops, and other R/C clubs in the area and around the country. All contributions are welcome. Please send articles to the Editor. If you know of anyone who may be interested in R/C Aviation, please give them a copy of this newsletter or a copy of an AMA magazine. It may spark their interest!



LARSON

SCHOOL

SCRIPPS ROAD FIELD